

# Budget Presentation October, 2003 Policy Committee

Joanne Graham

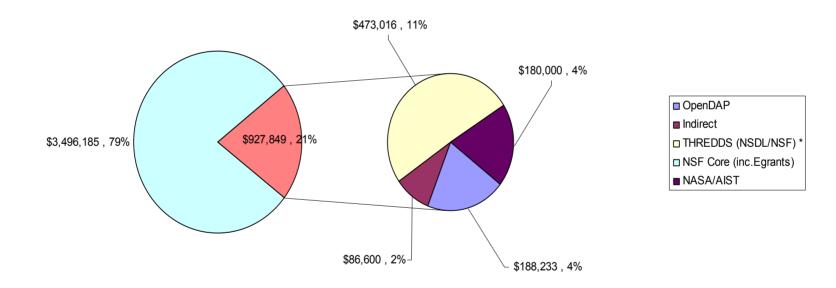
### Talking Points



- FY03 Year-end Preliminaries
  - Total funding
  - Total expenditures
  - Total expenditures NSF-Core only
- FY04 Anticipated Funding
  - Total funding picture
  - Comparisons
  - Non-core funding
  - Staffing

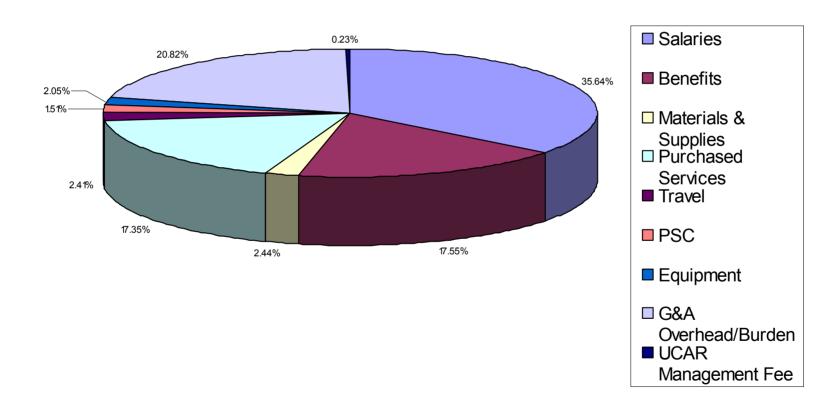






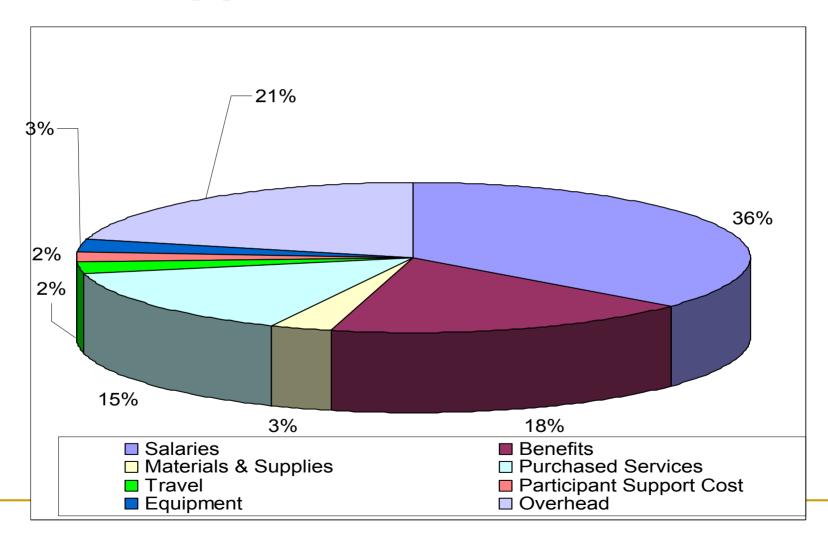
# FY03 Total Expenditures – all sources (total expenditures – \$4.5M) SBO Burden: 70%





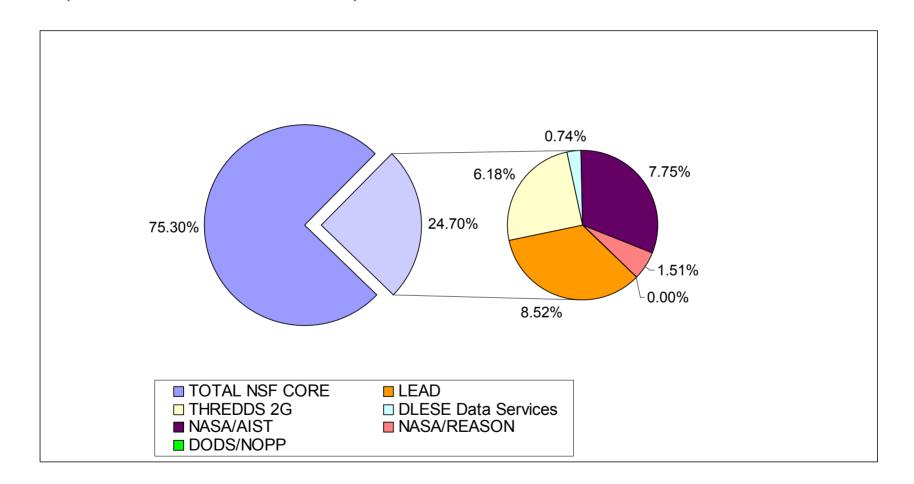
#### FY03 NSF Core Expenditures by type Note: Total Expenditures \$3.49M Equipment Grants Included at \$160K





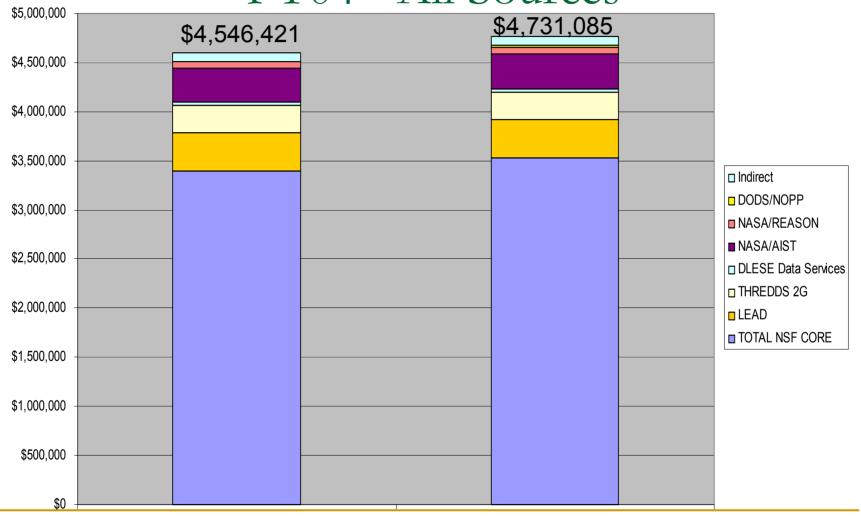
# Anticipated FY04 Funding (Total: \$4,546,421)





# Anticipated Funding vs. Expenditures

#### FY04 - All Sources



## FY04 Core NSF Budget



FY04 Request = \$4.066M

Target = \$3.400M

Difference = \$666K

+ \$30K (difference in OH\*)

Total Cuts = \$696K

\*New overhead rates effective as of 10/1/03

## How We Adjust to 3.4M Target



TOTAL TO CUT	\$696K
Offset from other new awards	\$(403K)
Remainder to Cut	\$293K
SE II to develop on-line training	\$(98K)
Discipline-focused visitor	\$(45K)
SSEC Data subcontract	\$(25K)
Cut Equip. Awards – New funds	\$(40K)
Cut travel	\$(26K)
<ul><li>Contract labor</li></ul>	\$(25K)
Equipment for advancement	\$(25K)
Other cuts	\$( 9K)

### Components of FY03/FY04 NSF-Core Funding



FY03 Total funding	\$3.496M
	Ψ • • • • • • • • • • • • • • • • • • •

□ Less E-Awards (\$103K)

□ Less workshop (\$69K)

Less OU pass through (\$57K)

TOTAL "Unrestricted" Core \$3.267M

FY04 Total Target \$3.400M

□ Less E-Awards (\$60K)

Total "Unrestricted" Core \$3.340M

FY04 Increase in Core Funding: 2%

## FY04 Staffing



Total Staff (Bodies):	30
Total FTE:	27.7
<ul><li>NSF Core</li></ul>	20.5
<ul><li>THREDDS/Core</li></ul>	(1.8)
NetCDF/THREDDS	( .3)
<ul><li>LEAD</li></ul>	( .75)
<ul> <li>DLESE Data Services</li> </ul>	.20*
<ul><li>NetCDF/NASA</li></ul>	1.80*
<ul><li>LEAD/NSF</li></ul>	2.54*
<ul><li>NASA/REASON (DODS)</li></ul>	.75*
<ul><li>NOPP (DODS Carryover)</li></ul>	.25*
<ul><li>THREDDS/NSF,NSDL</li></ul>	1.20*
<ul><li>Indirect</li></ul>	.80
Staff Funded on non-core	7.20
<b>Core Relief from Outside Funds</b>	2.70
(* = some portion of funding offsets ori	ginal NSF Core Request)

#### Summary of FY03/FY04 Comparisons



#### **FY03**

- FY03 Total Funding \$4.24M
- FY03 Total Exp. \$4.5M
- Salary/Other ratio 70/30 (core)
- FY03 was a great funding year
  - Many new awards
  - Big Core increase ~8%

#### **FY04**

- FY04 Total funding \$4.5M
- FY04 Total Exp. \$4.7M
  - Deficit is in the CORE
  - Reserves will cover for now
- Salary/Other ratio 78/22 (core)
- Core funding increase ~2%
- Core expenditures increasing at a faster rate (~4%)

#### Main concerns:

Spending down the reserves Funding vs. spending for out years

#### IF HISTORY REPEATS ITSELF



The picture will be rosier by the next Polcom meeting. . .

